# **ZEUS2** square

## Quickinfo

#### LUMINAIRE

wall

surface mounted aluminium, black RAL9005 IP65, IK06



### LED

3000K CRI>80 initial MacAdam 3 SDCM 50.000h L80

### OPTIC

15°-120° adjustable

#### **ELECTRIC**

ON-OFF switchable















Architectural spotlight with adjustable two-sided light emission. Flexible use on walls and facades, indoors and outdoors. High-quality housing made of black powder-coated aluminium. Highly efficient LED technology, weatherproof and durable. LED control gear integrated in the luminaire housing.

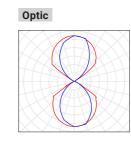


### Types

PRODUCT CODE	POWER	LUMINOUS FLUX	OPTIC	COLOUR TEMP.	DIMENSION	WEIGHT
ASZ2S10.1C323.Z	10W	830lm	15°-120° adjustable	3000K	120x97x100mm	0,6kg
ASZ2S18.1C323.Z	18W	1.450lm			242x98x100mm	1,1kg

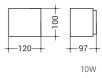


10W





Dimension



18W





Beam angle up and down individually adjustable between 15° and 120°.

Architectural spotlights **ZEUS2 square**